


CIVO

Fully automatic balancing machine for electric armatures





SCHENCK



CIVO

Compact, quick and precise

5 stations for the efficient balancing in electric armature production

CIVO gives you maximum balancing performance in minimal space. With impressively short cycle times, electric armatures are freed from their unbalance in one process. The CIVO is designed for medium and large quantities, up to approx. 2 million electric armatures p.a.

Small footprint, good accessibility to all components and easy handling makes the CIVO the perfect partner for your production. Thanks to a flexible design, it can be easily combined with automation and feed equipment from the conveyor to the pallet. The balancing is performed by milling into the stack of sheets at one or two planes.






Easy integration into your production

Efficient use of space and best accessibility

- Narrow front silhouette easy to integrate into existing production lines
- Small footprint increased flexibility in your production
- Fast commissioning thanks to crane hook design position, connection electricity and compressed air, and the machine is ready for use.
- Easily accessible: the switch cabinet is located beneath the machine assembly
- Refitting and maintenance-friendly as a result of the open machine design




The technology Safe and reliable for high process reliability



- Flexible degree of automation loading and unloading can either by pallet conveyor or a manually activated drawer.
- High level of process reliability through fully automatic working process
- Jolt-free acceleration and precise positioning through lift and turn transport unit
- Low noise level and CE-conform safety equipment





Flexibility when correcting unbalances Best adaptation to your rotors



- Unbalances corrected by milling into the stack of sheets – at one or two planes
- Measuring and correction of the unbalance of electric commutator armatures and similar rotors that permit milling correction
- High levels of flexibility by using single and multiple milling cutters, based on the pole pitch
- Correction process for diagonally and straightgrooved armatures
- Vectorial distribution of the measured unbalance at corresponding pole pitches





SCHENCK

CAB 870 State of the art measuring technology

- Touchscreen easy and direct input of all data and display of the measurement results as numbers and vector diagrams
- Logical control concept clear and distinct displays with icons that match the touchscreen controls
- Visualised operator guide
- Interfaces for integrating superordinate production control systems
- Automatic setting processes, diagnostics programs, statistical software





Technical data

SCHENCK

ROTOR DIMENSIONS	
Rotor weight: 60 - 3000 g	
Shaft length between the sl	haft ends: 80 - 240 mm
• Shaft diameter: 3 to 15 mm	
• Stack diameter: 18 to 70 mr	m
Stack length: 15 to 70mm	
MASCHINE	
Width, depth, height: appro	лх. 1800 x 1300 x 2100 mm
• Total weight: approx. 2500 I	kg
Noise level (without suction	יין: max. 75dB(A)
Mains connection: 400V ±1	0% / 50 Hz ±2% / 3Ph
Input power: 9 kW	
• Max. prefuse by customer:	25 A
Control voltage: 24 V DC	
Internal device voltage: 230	V AC
Paint: RAL 7035 (light grey)	
Smallest achievable measure	ring uncertainty (workpiece-dependent): 0,01 gmm
Smallest achievable toleran	ice (workpiece-dependent): 0,1 gmm
• Technical availability: 99%	according to VDI 3423
MEASUREMENT DEVIC	E
CAB 870 with touchscreen	controls
OPTIONS	
Set-up rotor with test weight	hts
Belt feed with centring system	tem
Lifting device	
Swarf vacuum	
Drawer/loading door	
Design with or without CE	



SCHENCK RoTec GmbH Landwehrstraße 55 64293 Darmstadt, Germany T +49 6151 32-2311 F +49 6151 32-2315 rotec@schenck.net www.schenck-rotec.com

The **DURR** Group

